
LETS MAKE SOMETHING



FLY A KITE

Instructions

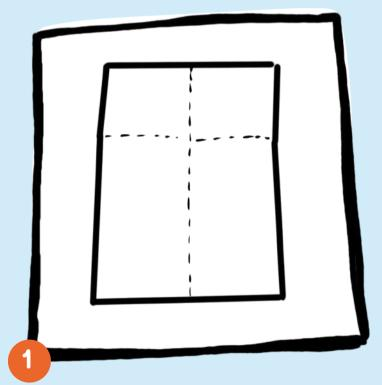


Introduction:

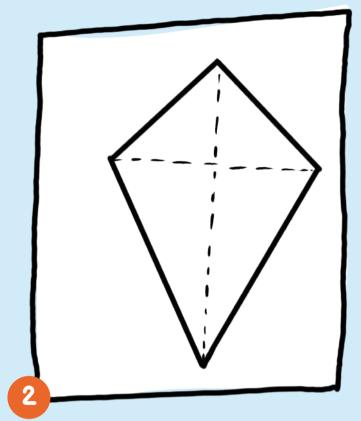
Fly a kite

Materials:


Piece of Sturdy Paper, 2 Thin Wooden Sticks, String, Scissors, Tape or Glue



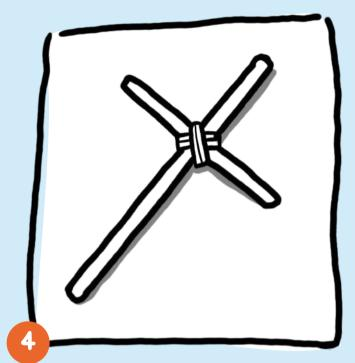
Fold the paper in 4



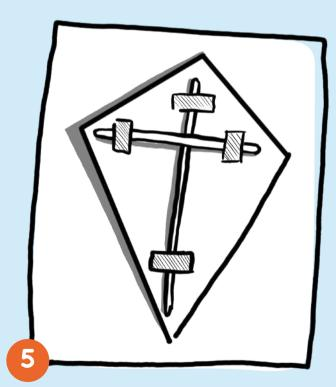
Cut in a diamond shape



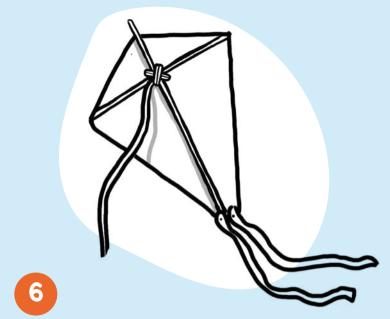
Put your sticks in a cross



Secure the sticks with string



Tape or glue the sticks to your kite



Attach a long piece of string to pull your kite





NEXT GAME : 02. Paper Kite Races